

# E-Government in Taiwan

Dr. Yu-Hsieh Sung
Deputy Minister
Research, Development, and Evaluation Commission
The Cabinet, Taiwan (R.O.C.)

**November 18, 2008** 

## **Outline**

- 1. Background
- 2. What has been done
- 3. Next stage
- 4. Conclusion

# 1. Background

Area: 35,980 square kilometers

Population: 23 million

Capital: Taipei City

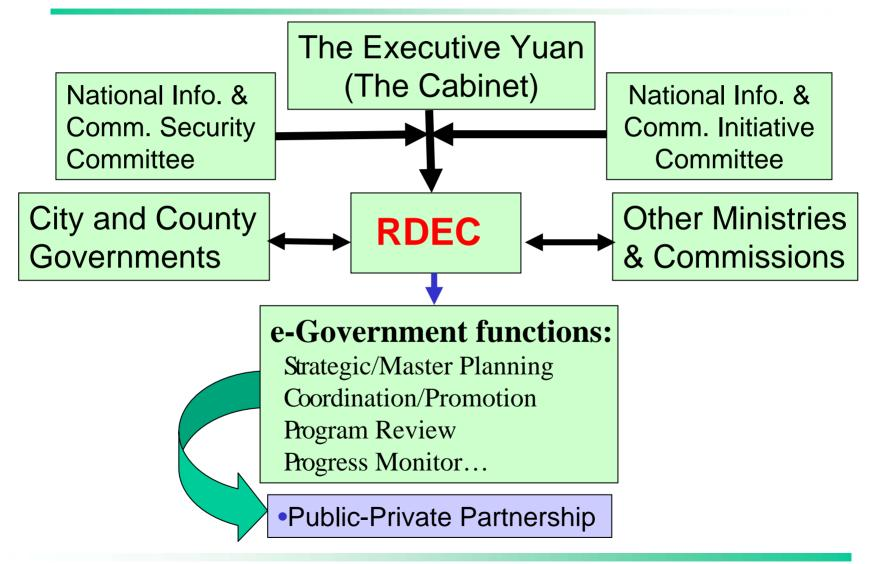
GDP: USD 16,000

Life expectancy: 77 years

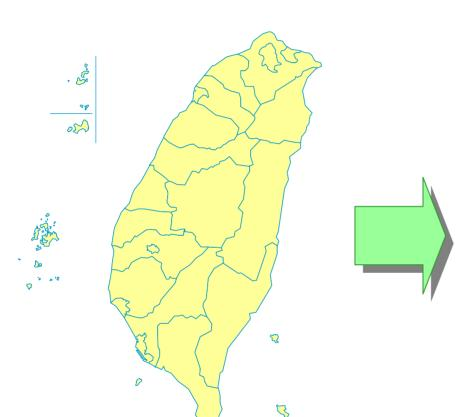
Languages: Mandarin



## e-Government Implementation Mechanism



# **Development of ICT Industry**



- ➤ Major global OEM procurement and supply center for ICT products
- ➤ LCD monitor industry ranked No.1 in the world
- Semiconductor industry ranked No.4 in the world
- Major supplier of e-PC /OLPC

# Perspective of e-Readiness in Taiwan

Jan. 2008

Items	Penetration Rate				
<b>Internet Population</b>	68.51%				
<b>Broadband Population</b>	63.37%				
<b>Households Connected</b>	72.33%				
<b>Broadband Households</b>	66.41%				
<b>Mobile Internet Users</b>	9.70%				
Cable TV	62.37%				

Source: 1. Taiwan Network Information Center

- 2. Foreseeing Innovative New Digital Services
- 3. National Communications Commission

# Roadmap for Taiwan e-Government

5 "I" Government (2008 ~2011)

Integrated with e-Society (2005 ~2007)

On-line Services Development (2001 ~2004)

Infrastructure Development and Penetration (1998~ 2000)

# 2. What Has Been Done



("Discover My E-government in Taiwan": 5 min. film)

## e-Government Action Plan (1997~2000)

	Gateway System Project														
Info	Information Security Project							e-Authentication Project							
E-Official Document	E-Procurement A	Resource mir	E-Project Management	E-Publication Management ative	E-Laws and Regulations	Integrated Smart IC Card Project E-Laws and			E-Employment	E-Motor Vehicle	E-Public Safety	E-Company and Factory S	E-Health vic	E-Utility	E-Environment
Em	Applications  Applications  Applications  Applications														
E-Directory		E-Baii		File Transfer			E-News		E-Forum						
	Internet Backbone Service Project														
	Government Internet Backbone Project														

<sup>●</sup> 行政院研究發展考核委員會 Research, Development and Evaluation Commission, Executive Yuan

# e-Government Program (2001~2004)

#### -- Framework of Measures

	Improve Service Effectiveness	Enhance Clerical Efficiency	Improve Decision- making Quality
On-line Services	G2C , G2B On- line Services	G2G On-line Services	Geographic Information Systems
Information Shari	Gateway System	Administration Information Sharing	Decision Support System
Computerization	MIS	OA	Policy Planning
Infrastructure	GSN Services CA Services	E-Training	Legal and Standards

## e-Taiwan Initiative(2002 - 2007)

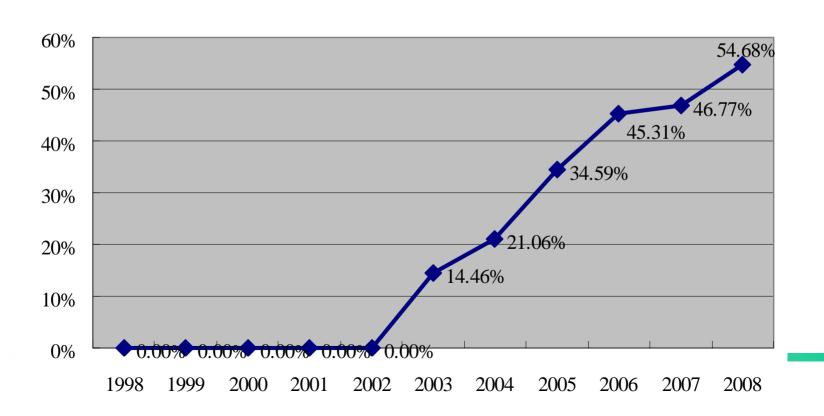


## **Best Practices**

#### G2C: Online Income Tax Filing

In 2008, 54.68% of 4.87 million taxpayers filed **individual income tax** via the Internet

## Percentage of Online Tax Filing



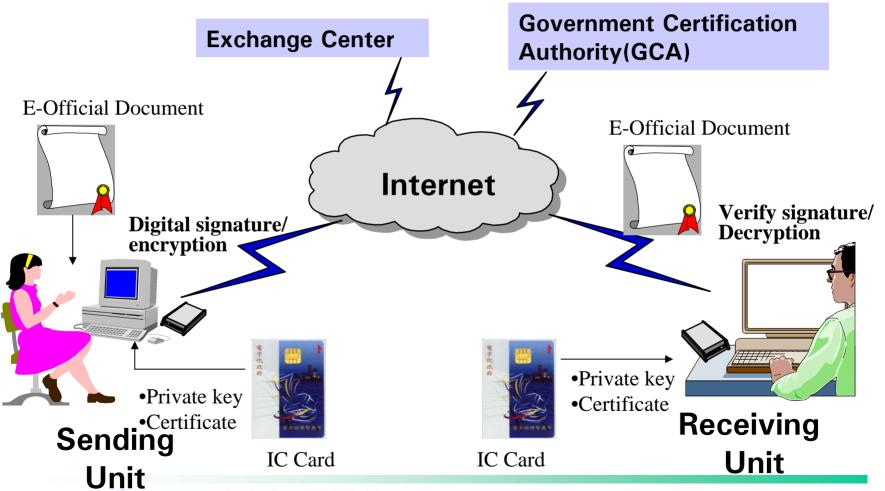
#### G2B: Government Procurement Online



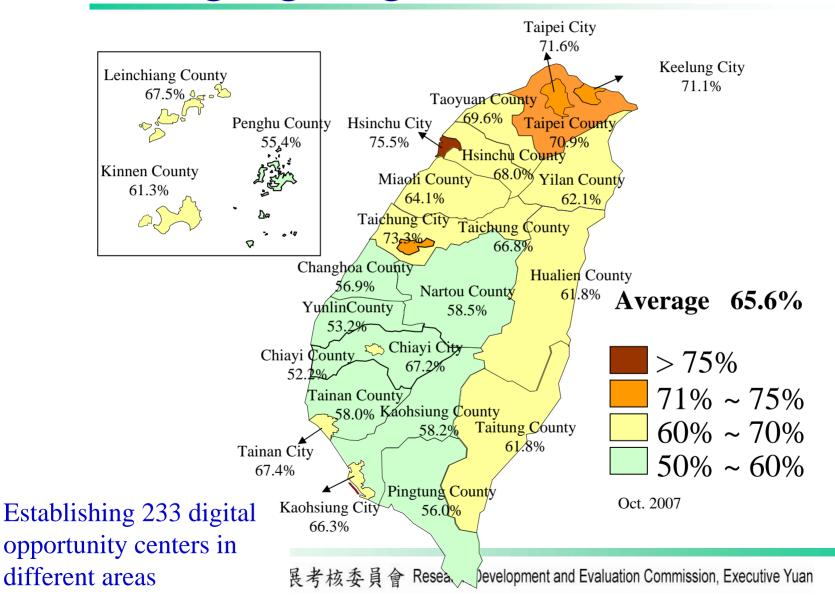
- Government agency posted close to 1.9 million tender announcements
- There are 853,928 cases of online bidding, and more than 2.1 million bidding information download.
- Save up to NT\$1.2 billion per year

#### G2G: Electronic Official Document Exchange

#### More than 70% official documents exchanged electronically

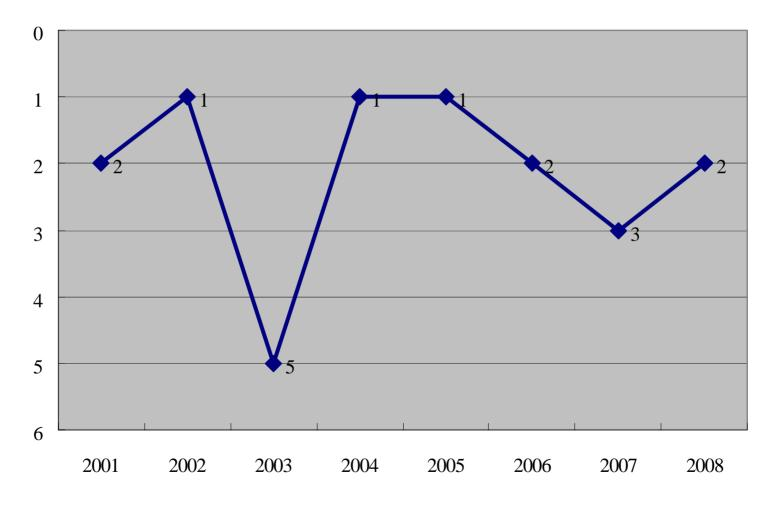


# Bridging Digital Divide



# International Recognition

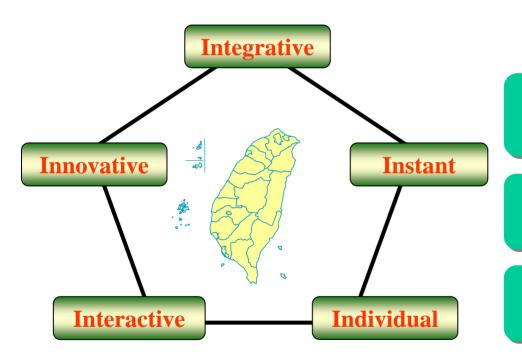
Global e-Government surveys by Brown University, U.S.A



# 3. Next Stage

Vision

Enhance public values, and establish trusted and connected society



Goals

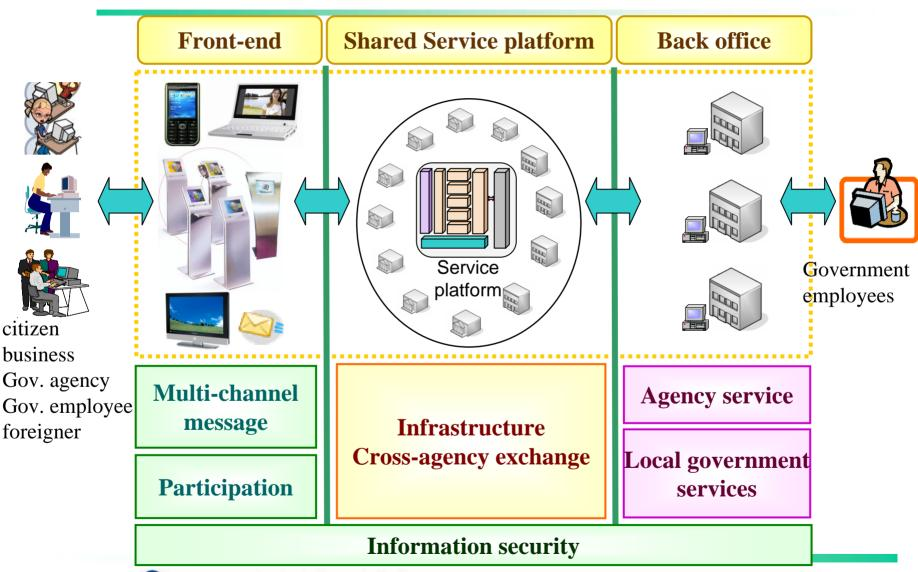
**Provide Multi-Channel Services**; **Enrich Quality Life-Style** 

**Prevail Informative Services**; **Enhance Social Care** 

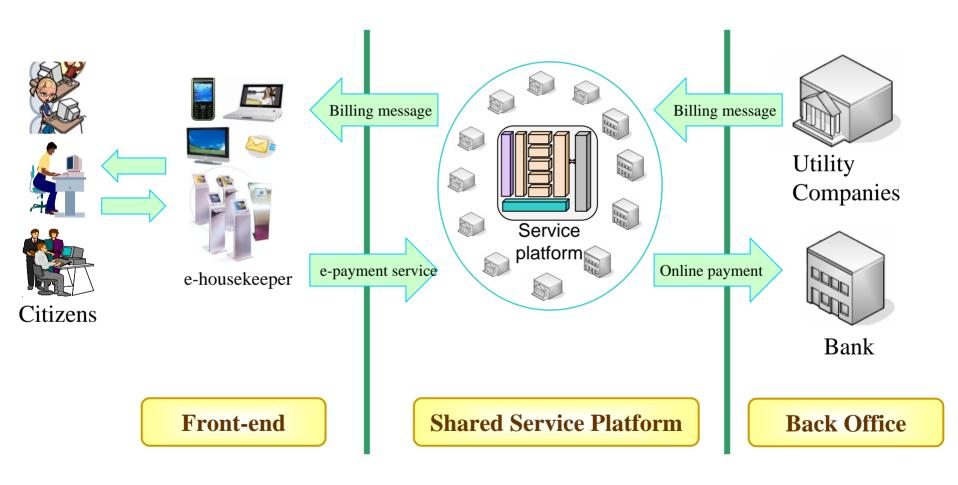
**Strengthen Citizen Interaction**; **Broaden e-Participation** 

Next Stage e-Government: (5) I Government

# Service Framework



# e\_Housekeeper G2C Service as an Example



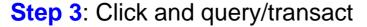
## e\_Housekeeper Service

#### **Next Stage Benchmarking for (5)I Government**

**Step 1**: Register and Download on-line program



Step 2: Activate instant message service (Pop-out screen)



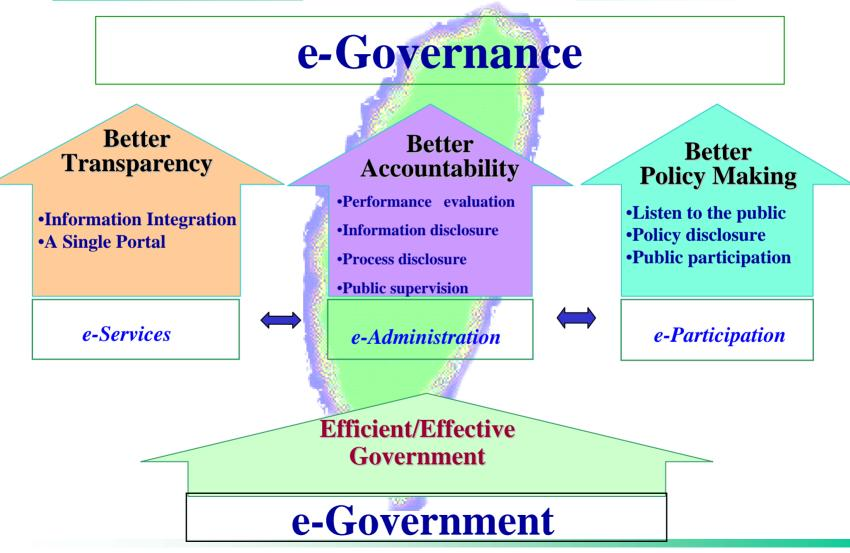


20

#### From G2A to G2G Services



# 4. Conclusion



# Thanks for your attention

For more information, please refer to www.gov.tw

#### **Appendix**

## Brown University E-Gov Ranking

	2001	2002	2003	2004	2005	2006	2007	2008
Taiwan	2	1	5	1	1	2	3	2
UK	5	9	7	14	11	6	5	35
Japan	38	12	23	29	53	9	40	37
Korea	45	2	46	32	86	1	1	1
Singapore	8	10	1	2	2	3	2	4
Hong Kong		22	19	11	4	20	22	24
US	1	4	2	3	3	4	5	3